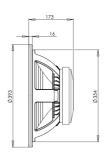


15PL100 8Ω

LF Drivers - 15.0 Inches



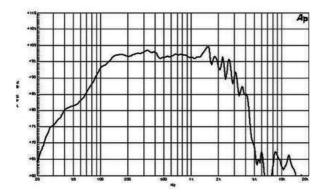


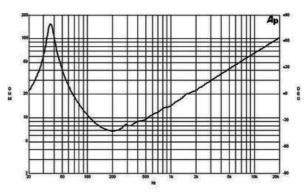


- 1400 W continuous program power capacity
- 100 mm (4 in) copper voice coil
- 35 2000 Hz response
- 97 dB sensitivity
- Double silicone spider with optimized compliance



LF Drivers- 15.0 Inches





SPECIFICATIONS

Nominal Diameter	380 mm (15.0 in)
Nominal Impedance	8 Ω
Minimum Impedance	6.8 Ω
Nominal Power Handling ¹	700 W
Continuous Power Handling ²	1400 W
Sensitivity ³	97.0 dB
Frequency Range	35 - 2000 Hz
Voice Coil Diameter	100 mm (4.0 in)
Winding Material	Copper
Former Material	Glass Fibre
Winding Depth	21.0 mm (0.83 in)
Magnetic Gap Depth	11.0 mm (0.4 in)
Flux Density	1.15 T

DESIGN

Surround Shape	Triple Roll
Cone Shape	Exponential
Spider	Double Silicone
Pole Design	T-Pole
Woofer Cone Treatment	None
Recommended Enclosure	80.0 dm ³ (2.83 ft ³)
Recommended Tuning	50 Hz

PARAMETERS⁴

Resonance Frequency	37 Hz
Re	5.0 Ω
Qes	0.21
Qms	6.6
Qts	0.2
Vas	154.0 dm ³ (5.4 ft ³)
Sd	855.0 cm ² (132.5 in ²)
ηο	3.6 %
Xmax	7.0 mm
Xvar	7.0 mm
Mms	121.0 g
Bl	26.8 Txm
Le	1.7 mH
EBP	176 Hz

MOUNTING AND SHIPPING INFO

Overall Diameter	393 mm (15.5 in)
Bolt Circle Diameter	374 mm (14.7 in)
Baffle Cutout Diameter	354.0 mm (13.9 in)
Depth	173 mm (6.8 in)
Flange and Gasket Thicknes	16 mm (0.62 in)
Air Volume Occupied by Driv	ver 0.0 dm ³ (0.0 ft ³)
Net Weight	11.9 kg (26.2 lb)
Shipping Units	1
Shipping Weight	13.2 kg (29.0 lb)
Shipping Box 425x425x224 mm (16	5 73x16 73x8 82 in)

SERVICE KIT

RCK15PL1008

 ² hours test made with continuous pink noise signal within the range Fs-10Fs. Power calculated on rated minumum impedance. Loudspeaker in free air.
Power on Continuous Program is defined as 3 dB greater than the Nominal rating.
Applied RMS Voltage is set to 2.83 V for 8 ohms Nominal Impedance.
Thiele-Small parameters are measured after a high level 20 Hz sine wave preconditioning test.